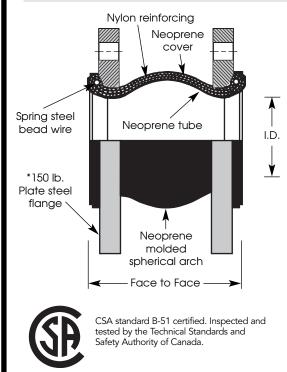
FLEXZORBER® NNS Single Sphere Flanged

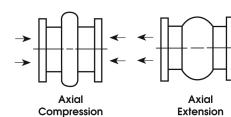


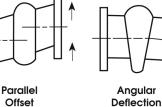
I.D. (IN)	LENGTH (IN)	PRES (PS 170°F		VAC RATING (in Hg.)	COMPRESSION (IN)	MOVEMENT Extension (IN)	CAPABILITY Parallel (IN)	ANGULAR (Deg)	FLANGI No. Bolt Holes	E DIMS Hole Size	(LBS)
1.5	6	225	150	26	1/2	3/8	1/2	15°	4	5/8	7
2.0	6	225	150	26	1/2	3%	1/2	15°	4	3⁄4	9
2.5	6	225	150	26	1/2	3%	1/2	15°	4	3⁄4	13
3.0	6	225	150	26	1/2	3%	1/2	15°	4	3⁄4	14
4.0	6	225	150	26	5%	3%	1/2	15°	8	3⁄4	18
5.0	6	225	150	26	5%	3%	1/2	15°	8	7/8	23
6.0	6	225	150	26	5%	3%	1/2	15°	8	7/8	27
8.0	6	225	150	26	5%	3%	1/2	15°	8	7/8	38
10.0	8	225	150	26	3⁄4	1/2	3⁄4	15°	12	1	56
12.0	8	225	150	26	3⁄4	1/2	3⁄4	15°	12	1	83
14.0	8	125	105	26	3⁄4	1/2	3⁄4	15°	12	11⁄8	115
16.0	8	125	105	26	3⁄4	1/2	3⁄4	15°	16	1½	165
18.0	8	125	105	26	3⁄4	1/2	3⁄4	15°	16	1¼	168
20.0	8	125	105	26	3⁄4	1/2	3⁄4	15°	20	1¼	170

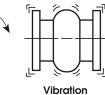
*ANSI Class 150 lb. Steel Floating Flanges

FLEXZORBER® MOVEMENTS

Flex-Hose Co.'s FLEXZORBER® rubber connectors & expansion joints are capable of handling the following movements:









StopLink[™] Control Units for Rubber Connectors & Expansion Joints

Unrestrained, most rubber expansion joints and connectors will extend when pressurized. Therefore, it is recommended the system be anchored. When anchoring is not practical, control units must be used.

StopLink™ are available in pipe sizes 2"-12". Conventional control rod assemblies will be supplied, when required, for other sizes.

StopLink^M Control Units Required: \Box YES \Box NO

PROJECT	
CUSTOMER	
ENGINEER	
REPRESENTATIVE	
DRAWING #	



4560 Buckley Road Liverpool, NY USA 13088-2509 315/437-1611 • Fax 315/437-1903 www.flexhose.com • 1.877.TRI FLEX

RUBBER CONNECTORS/EXPANSION JOINTS

NNS 1½"-20" I.D.

03/20

REV